

## STEEL WORKBENCHES WITH WOODEN TOP

MODEL NO: AP1210 & AP1535 (1.2 M, 1.53 M)

Thank you for purchasing a Sealey product. Manufactured to a high standard, this product will, if used according to these instructions, and properly maintained, give you years of trouble free performance.

IMPORTANT: PLEASE READ THESE INSTRUCTIONS CAREFULLY. NOTE THE SAFE OPERATIONAL REQUIREMENTS, WARNINGS & CAUTIONS. USE THE PRODUCT CORRECTLY AND WITH CARE FOR THE PURPOSE FOR WHICH IT IS INTENDED. FAILURE TO DO SO MAY CAUSE DAMAGE AND/OR PERSONAL INJURY AND WILL INVALIDATE THE WARRANTY. KEEP THESE INSTRUCTIONS SAFE FOR FUTURE USE.







Refer to instructions

Wear protective gloves

Wear safety footwear

#### 1. SAFETY

- □ WARNING! Ensure Health & Safety, local authority, and general workshop practice regulations are adhered to when using this bench.
- ✓ Locate bench in a suitable working area.
- ✓ Keep the work area clean, uncluttered and ensure there is adequate lighting.
- ✓ Keep the bench clean and tidy in accordance with good workshop practice.
- ✓ Keep children and unauthorised persons away from the working area.
- **DO NOT** use the bench for any purpose other than that for which it is designed.
- DO NOT use in damp work areas.
- DO NOT undertake work on the bench without the workpiece being adequately secured. Use clamps or a vice (not included) to secure the workpiece. Available from your Sealey dealer.
- □ WARNING! The warnings, cautions and instructions referred to in this instruction manual cannot cover all possible conditions and situations that may occur. It must be understood that common sense and caution are factors which cannot be built into this product, but must be applied by the operator.

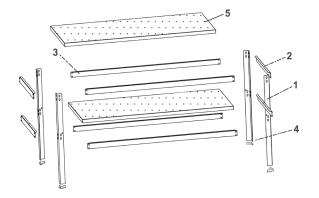
# 2. INTRODUCTION

Fully painted steel frame with wooden worktop and shelf. No nuts and bolts, means no tools required to assemble. Workbench clips together in minutes. Available in two sizes.

## 3. SPECIFICATION

Model No:	AP1210	AP1535	
Overall Size (W x D x H):	1210 x 610 x 900mm	1535 x 620 x 920mm	
Maximum Capacity / Shelf:	100kg	200kg	

#### 4. CONTENTS

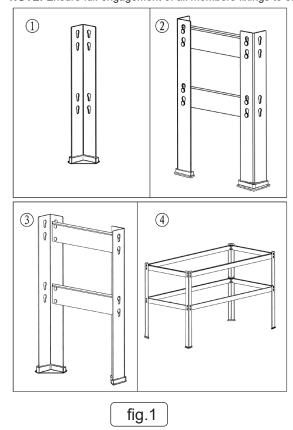


Item	Description	AP1210	AP1535
1	Support Rack	AP1210.01	AP1535.01
2	Cross Rail (Short)	AP1210.02	AP1535.02
3	Cross Rail (Long)	AP1210.03	AP1535.03
4	Feet	AP1210.04	AP1535.04
5	Wooden Top	AP1210.05	AP1535.05


## 5. ASSEMBLY

- **5.1.** Assemble leg supports (fig.1.1) with short cross rail members (fig.1.2, fig.1.3) .
- **5.2.** Assemble end frames with long cross rail members (fig.1.4)

NOTE: Ensure full engagement of all members fixings to ensure sound, stable structure.









#### **ENVIRONMENT PROTECTION**

Recycle unwanted materials instead of disposing of them as waste. All tools, accessories and packaging should be sorted, taken to a recycling centre and disposed of in a manner which is compatible with the environment. When the product becomes completely unserviceable and requires disposal, drain any fluids (if applicable) into approved containers and dispose of the product and fluids according to local regulations.

**Note**: It is our policy to continually improve products and as such we reserve the right to alter data, specifications and component parts without prior notice.

Important: No Liability is accepted for incorrect use of this product.

Warranty: Guarantee is 12 months from purchase date, proof of which is required for any claim.

Sealey Group, Kempson Way, Suffolk Business Park, Bury St Edmunds, Suffolk. IP32 7AR

1284 757500 01284 703534 Representation of sealey.co.uk www.sealey.co.uk